

#### Air Conditioning Catalogue

2011

http://www.argoclima.com





#### AIR CONDITIONING CATALOGUE 2011

SINGLE UNIT PORTABLE AIR CONDITIONERS Ultra Optimo Black & White 9/11 Primo 8/10	page page page	6-7 8-9 10-11
Twin 14 A	page	
Ulisse 10 CLA / 10 HLA/ 13 PCLA	page	16-17
Feelyin DCI mono	page	20-21
Feelyin On-Off mono	page	
Feelyin On-Off dual	page	26-27
Juno On-Off mono	page	28-29
Juno DCI mono	page	30-31
Juno DCI dual	page	
Reflexo DIY	page	34-35
Regulations on energy efficiency labeling	page	36



### SINGLE UNIT PORTABLE AIR CONDITIONERS

Ultra, Optimo, Primo

Argo single duct portables provide comfort straight away: ready to use, without the need for professional installation, in just a few minutes they are ready to cool and dehumidify; as they cool the air they remove the excess humidity, in this way they provide wellbeing even when the temperature is set just below actual room temperature.

**INSTANT COMFORT** 

Argo single unit portable air conditioners are also suitable for very hot weather: they can operate in dehumidification mode only. They filter the air, provide ventilation and improve the quality of the air when humidity level is very high. This mode can be used to continuously drain condensation.

DEHUMIDIFIES
DURING MILD
WEATHER

Various solutions for installation: fixed installation (creating an opening in the glass and fitting the dedicated window kit) for maximum efficiency, or temporary installation, with no need to create an opening in the glass and with the hot air outflow pipe with dedicated reduction vent laid between the open windows. Useful swiveling wheels also allow you to easily move the air conditioner from one room to another according to your requirements.

EASY TO INSTALL,
EASY TO MOVE

The infrared remote control allows you to switch between the various functions available, based on the model: operating mode (cool, dehumidify, fan), fan speed, 24h timer, 1h timer, set temperature.

REMOTE CONTROL
OF ALL FUNCTIONS

The condensation that forms during the normal operation of the air conditioner is vaporised and expelled through the hot air outflow pipe. Part of the condensation is also reused to increase the efficiency of the device. This avoids continuous switching on/off due to the reservoir filling up, which can be particularly annoying at night.

VAPORISES CONDENSATION



SINGLE DUCT PORTABLE MODELS







## ULTRA 12000 BTU/h

Beyond Class A

In anodised aluminium or white gloss finish

Scratch-proof satin finish white top

Three-way air distribution

Concealed wheels

Argo digital remote control

iFeel function

Only 41 dB(A)

Automatic condensate vaporisation in cooling mode

Direct condensate discharge in dehumidification mode



#### ULTRA



This original design from Argo has three air outlets able to fill the room with cool air and has an elegant top without grilles, buttons or displays... You can leave it in the lounge all year round and place a vase of flowers or other decorative object on it while it cools or dehumidifies on request... Its technological core is quiet and clothed in anodised aluminium...

#### ...ULTRA is part of the furniture!









ooling capacity (35°C d.b.; 80% r.h.)  ooling capacity <sup>(1)</sup> (35°C d.b.; 24°C w.b.)  nergy Label  E.R. (1) (35°C d.b.; 24°C w.b.)  ir flow rate (hml.)  ehumidification  an speed  ound pressure (hml.)	BTU/h kW ABCDEFG	12,000 3.30
nergy Label  .E.R. (1) (35°C d.b.; 24°C w.b.) ir flow rate (hml.) ehumidification an speed ound pressure (hml.)		3.30
LE.R. (1) (35°C d.b.; 24°C w.b.) ir flow rate (hml.) ehumidification an speed ound pressure (hml.)	ABCDEFG	
ir flow rate (hml.) ehumidification an speed ound pressure (hml.)		А
ehumidification an speed ound pressure (hml.)	(kW/kW)	2,68
an speed ound pressure (hml.)	m³/h	300-290-270
ound pressure (hml.)	litres/h	1.3
,	N°	3
lectrical power supply	dB(A)	45-43-41
	V/F/Hz	230/1/50
ower input <sup>(1)</sup> (35°C d.b.; 24°C w.b.)	kW	1.23
nnual energy consumption in cooling mode (500h)-Dir. 2002/31/CE	kWh	615
ype of refrigerant		R410A
/indow hole diameter	mm	135
lexible exhaust tube diameter	mm	115
lexible exhaust tube extended length	m	1
et weight	Kg	40
imensions (H./W./D.)		

(1) Test conditions in accordance with EN14511







white & black

## OPTIMO 9/11000 BTU/h

Beyon Class A Made in ABS

Digital control panel and LCD

Remote control

Automatic condensate vaporisation in cooling mode

Direct condensate discharge in dehumidification mode



### **OPTIMO**



11,000

3.10

Α

2.61

300-290-270

1.3

3

50-48-46

230/1/50

1.19

595

R410A

135

115

31

740x435x400

Youthful style in high gloss white or black, multi-functional and modern with a backlit display that completes the look...

#### ...efficient and attractive!

BTU/h

kW

**ABCDEFG** 

(kW/kW)

m³/h

litres/h

dB(A)

V/F/Hz

kW

kWh

mm

mm

m

Kg

mm

9,000

2.55

Α

2.68

280-270-250

1.1

50-48-46

230/1/50

0.95

475

R410A

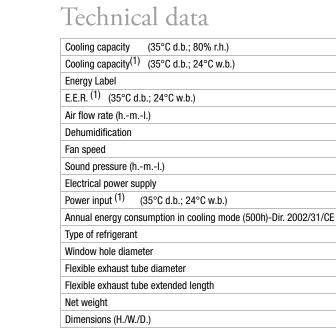
135

115

30

740x435x400





(1) Test conditions in accordance with EN4511  $\,$ 











### PRIMO

Class A

Made in ABS

Digital control panel and LCD

Remote control

#### 8/10000 BTU/h

Automatic condensate vaporisation in cooling mode

Direct condensate discharge in dehumidification mode



#### PRIMO



A new entry in the Argo range, Primo is a compact, youthful and technological portable unit; its attractive design complements your home and...

#### ...it provides refreshing cool air.









Technical data	Unit of measurement	Primo 8	Primo 10
Cooling capacity (35°C d.b.; 80% r.h.)	BTU/h	8,000	10,000
Cooling capacity <sup>(1)</sup> (35°C d.b.; 24°C w.b.)	kW	2.3	2.75
Energy Label	ABCDEFG	А	Α
E.E.R. <sup>(1)</sup> (35°C d.b.; 24°C w.b.)	(kW/kW)	2.67	2.62
Air flow rate (hml.)	m³/h	270-260-240	290-280-260
Dehumidification	litres/h	1	1,2
Fan speed	N°	3	3
Sound pressure (hml.)	dB(A)	50-48-46	50-48-46
Electrical power supply	V/F/Hz	230/1/50	230/1/50
Power input <sup>(1)</sup> (35°C d.b.; 24°C w.b.)	kW	0.86	1.05
Annual energy consumption in cooling mode (500h)-Dir. 2002/31/CE	kWh	430	525
Type of refrigerant		R410A	R410A
Window hole diameter	mm	135	135
Flexible exhaust tube diameter	mm	115	115
Flexible exhaust tube extended length	m	1	1
Net weight	Kg	29	30
Dimensions (H./W./D.)	mm	746x460x384	746x460x384

<sup>(1)</sup> Test conditions accordance with EN4511



#### SPLIT AND CONSOLE PORTABLE AIR CONDITIONERS

Ulisse, Twin

Argo split portable units are made up of two parts, the device to be positioned in the room to be cooled and the very small "outdoor unit" to be positioned outside, on a balcony or window sill or attached to the wall using the dedicated metal container provided with the machine.

INSTANT COMFORT

The digital remote control provides control of all the functions: programmable 24h timer, night set back, activation of the air conditioner, dehumidifier, or three-speed fan only, digital temperature adjustment and room temperature control via dedicated built-in sensor.

REMOTE CONTROL OF ALL FUNCTIONS

Thanks to the quick connection (AeroQuip), installation is simple and doesn't require special tools; the device is also very flexible because when the dedicated extensions are used the two parts can be positioned up to 6 metres apart.

AEROQUIP
ATTACHMENTS FOR
DO-IT-YOURSELF
INSTALLATION

The condensation is automatically vaporised in the outdoor unit, except in the Ulisse version with heat pump. VAPORISATION OF
CONDENSATION
VIA OUTSIDE UNIT

Very high levels of capacity can be achieved with this type of portable unit (up to 14000 BTU/h). These products can easily be taken with you when moving house thanks to the easy attachment/detachment of the connection and the possibility of hanging the outdoor unit using a dedicated hook.

EASY COMFORT
EVEN FOR LARGE
ROOMS



SPLIT AND CONSOLE PORTABLES







## TWIN 14A 14000 BTU/h

Class A
Argo digital remote control
Quiet, only 39 dB(A)
iFeel

Outside condenser

Automatic condensate vaporisation

AeroQuip connections for easy
installation

I.U./O.U. connection pipe up to 6 metres (preloaded extensions)

Accessories for installing outdoor unit provided



### TWIN 14A



A new look for the split portable air conditioner with an outdoor condenser unit connected via quick connectors; this unit is very convenient with no air pipe and can also be installed in a fixed position, like a normal split unit.

Able to cool up to 14000 BTU/h

#### ...very easy to install.









Technical data	Unit of measurement	Twin 14 A
	kW	4.01
Cooling capacity	BTU/h	13,670
	kcal/h	3,450
Energy Label	ABCDEFG	Α
E.E.R.	(kW/kW)	3.21
Air flow rate (hl.)	m3/h	460-370
Dehumidification	litres/h	1.6
Fan speed (I.U. / O.U.)	N°	3 + Auto / 1
Sound pressure I.U. (h.m.l.)	dB(A)	40-39-39
Sound pressure O.U. (h)	dB(A)	41
Electrical power supply	V/Ph/Hz	230/1/50
Power input	kW	1.250
Annual energy consumption in cooling mode (500h)-Dir. 2002/31/CE	kWh	625
Type of refrigerant		R410A
Standard pipe length	m	2
Additional pipe length	m	2-4
Maximum height difference between units (outdoor unit above)	m	1.2
Maximum height difference between units (outdoor unit below)	m	5.2
Net weight I.U. / O.U.	Kg	41/10,5
Net dimensions I.U. (H./W./D.)	mm	800x470x310
Net dimensions O.U. (H./W./D.)	mm	509x525x250







## ULISSE 10/13000 BTU/h

Class A for all 3 models Very quiet, only 29 dB(A) Argo digital remote control Outside condenser

Automatic condensate vaporisation (except HLA version)

AeroQuip connections for easy installation

I.U./O.U. connection pipe up to 6 metres

Accessories for installing outdoor unit provided



### ULISSE



Incredible capacity and functionality in only 24 cm of depth! All this and more is offered by the Ulisse Argo; extremely quiet, efficient and practical thanks also to the multi-functional digital remote control equipped with a 24 hour timer... Program it then forget about it!

Ulisse Cools, Heats and Dehumidifies... it is extremely quiet and takes up little space!

#### ...an irreplaceable product.











Technical data	Unit of measurement	Ulisse 10 CLA	Ulisse	10 HLA	Ulisse 13 PCLA
		COOLING	COOLING	HEATING	COOLING
	kW	2.98	2.98	3.34	4.00
Capacity	BTU/h	10,160	10,160	11,390	13,640
	kcal/h	2,560	2,560	2,870	3,440
Energy Label	ABCDEFG	Α	Α	Α	Α
E.E.R.	(kW/kW)	3.22	3.22	3.67	3.21
Air flow rate (h.)/(h.m.l.)	m3/h	370	3	70	400-375-335
Dehumidification	litres/h	1.2	1	.2	1.9
Fan speed (I.U. / O.U.)	N°	3 + Auto / 1	3 + Auto / 1		3 + Auto / 1
Sound pressure I.U. (h.m.l.)	dB(A)	36-36-34	35-31-29		37-36-34
Sound pressure 0.U. (h)	dB(A)	45	39		42
Electrical power supply	V/Ph/Hz	230/1/50	230/1/50		230/1/50
Power input	kW	0.925	0.925		1.25
Annual energy consumption in cooling mode - Dir. 2002/31/CE	kWh	463	4	63	625
Type of refrigerant		R410A	R4	10A	R410A
Standard pipe length	m	2		2	2
Additional pipe length	m	2-4	2	-4	2-4
Maximum height difference between units (outdoor unit above)	m	1.2	1	.2	1.2
Maximum height difference between units (outdoor unit below)	m	5.2	5	.2	5.2
Net weight I.U. / O.U.	Kg	44/9.5	44	/15	44/15
Net dimensions I.U. (H./W./D.)	mm	790x580x245	790x5	80x245	790x580x245
Net dimensions O.U. (H./W./D.)	mm	490x525x250	490x5	25x250	490x525x250



## FIXED AIR CONDITIONERS Feelyin, Juno, Reflexo

ON/OFF is the most simple technology used for an air conditioner to operate in two modes: on or off. In ON mode the compressor works at full capacity to reach the set temperature. It then stops and restarts only when the difference between the room temperature and set temperature reaches around 2 degrees.

ON-OFF TECHNOLOGY The infrared digital remote control provides control of all the functions: operating mode selection (cooling, heating, dehumidification only, fan only at three or four speeds, 1h and 24h timer, digital temperature adjustment and sleep function with 3 or 4 different programs...)

MULTIFUNCTIONAL
DIGITAL REMOTE
CONTROL

DC INVERTER technology is also called modulating technology because it uses a special electronic device to modulate the capacity of the compressor (in the most sophisticated cases also the fan motors are modulated), so as to optimise energy consumption as the set temperature point is gradually reached: maximum comfort, constant operation and with low energy consumption!

DC INVERTER
TECHNOLOGY

The split indoor units are all equipped with dedicated filters on the air intake, from simple dust and mould filters to active carbon filters and photocatalytic filters, based on the model. The aim of these filters is to purify the air before it is released back into the room after having been climate controlled.

AIR QUALITY

Carefully selected materials with high sound absorption properties, isolation of strategic components such as the compressors and electric motors and the use of high efficiency components with low noise and electromagnetic output, all contribute to making our units as quiet as possible. The quietest of all are of course the DCI models, thanks to current modulation.

EXTREMELY QUIET

The flaps on the wall-mounted units, with a wide opening range, can automatically control the direction of the air flow or can be positioned in one of the many possible fixed positions.

WIDE RANGE OF AIR FLOW ADJUSTMENTS



ON-OFF & DCI SPLIT UNITS





# 9/12000 BTU/h FEELYIN DCI

DC Inverter technology

Class AA

Quiet, only 32 dB(A)

Digital remote control

Active carbon filter

Photocatalytic BioFilter

Elegant design made in ABS

Turbo function

Auto-Restart after a black out

Sleep function (4 programmes)







DC Inverter technology, performance and automatic functions that simplify use as well as guaranteeing the best temperature conditions for maximum comfort.

...not to mention its incredible quietness

#### ...maximum performance, minimum energy consumption.

Technical data	Unit of measurement	Feelyin 9 DCI		ent Feelyin 9 DCl		Feelyin	12 DCI
		COOLING	HEATING	COOLING	HEATING		
	kW	2.50 (1.2-4.0)	2.90 (1.4-5.0)	3.20 (1.30-4.10)	3.80 (1.50-5.10)		
Nominal Capacity (Min Max.)	BTU/h	8,550 (4,100-13,650)	9,900 (4.8-17,100)	10,920 (4,440-14,000)	13,000 (5,120-17,400)		
	kcal/h	2,150 (1,032-3,440)	2,500 (1,204-4,300)	2,752 (1,118-3,530)	3,270 (1,290-4,390)		
Energy Class	ABCDEFG	Α	Α	Α	Α		
E.E.R.	(kW/kW)	3.29 (4.4-2.9)	3.63 (4.7-3.1)	3.23 (2.9-4.1)	3.62 (3.0-4.4)		
Air flow rate (h.m.l.)	m³/h	450-40	00-320	500-4	50-380		
Dehumidification	l/h	0	.8	1	.2		
Fan speed (I.U. / O.U.)	N°	3/1		3.	/1		
Sound pressure I.U. (hml.)	dB(A)	38-35-32		40-37-34			
Sound pressure O.U. (high speed)	dB(A)	50		51			
Electrical power supply	V/Ph/Hz	230/1/50		230/1/50			
Power input	kW	0.76 (0.27-1.36)		0.99 (0.34-1.43)	1.05 (0.35-1.70)		
Annual energy consumption in cooling mode (500h)-Dir. 2002/31/CE	kWh	380 (135-680)	380 (135-680)		-		
Compressor type		Rotary		Rot	Rotary		
Type of refrigerant		R4	10A	R410A			
Liquid pipe diameter	mm (inch")	6.35	(1/4")	6.35 (1/4")			
Gas pipe diameter	mm (inch")	9.52	(3/8")	12.7 (1/2")			
Pipe lenght with standard charge	m	7		-	7		
Maximum pipe length	m	1	0	1	0		
Maximum height difference (outdoor unit above)	m	5		Į.	5		
Maximum height difference (indoor unit above)	m		5	Į.	5		
Net dimensions I.U. (H./W./D.)	mm	290x80	00x186	290x80	00x186		
Net dimensions O.U. (H./W./D.)	mm	520x7	70x280	520x7	70x280		
Net weight I.U. / O.U.	Kg	10.	/32	10.	/37		









# 9/12000 BTU/h FEELYIN ON-OFF

Optimised on/off standard technology

Class A

Quiet, only 34 dB(A)

Digital remote control

Active carbon filter

Photocatalytic BioFilter

Elegant design made in ABS

Turbo function

Auto-Restart after a black out

Sleep function (4 programmes)







White, good looking and modern... Easy to program, reliable, complete with everything you need for your comfort; Feelyin is one of those air conditioners that works so well that it becomes part of the daily routine...

#### ...simply reliable!

Technical data	Unit of measurement	Feelyin 9		Feelyin 12	
		COOLING	HEATING	COOLING	HEATING
	kW	2.7	2.85	3.5	3.8
Capacity	BTU/h	9200	9720	12000	12960
	kcal/h	2300	2450	3010	3270
Energy Label	ABCDEFG	Α	Α	Α	В
E.E.R.	(kW/kW)	3.25	3.61	3.33	3.42
Air flow rate (h.m.l.)	m³/h	450-40	00-320	500-49	50-380
Dehumidification	I/h	0	.8	1.	2
Fan speed (I.U. / 0.U.)	N°	3,	/1	3,	<b>′</b> 1
Sound pressure I.U. (hml.)	dB(A)	40-37-34		40-37-34	
Sound pressure O.U. (high speed)	dB(A)	5	0	5	1
Electrical power supply	V/Ph/Hz	230/1/50		230/1/50	
Power input	kW	0.83 0.79		1.05	1.11
Annual energy consumption in cooling mode (500h)-Dir. 2002/31/CE	kWh	415	-	525	-
Compressor type		Rot	tary	Rot	ary
Type of refrigerant		R4	10A	R410A	
Liquid pipe diameter	mm (inch")	6.35	(1/4")	6.35 (1/4")	
Gas pipe diameter	mm (inch")	9.52	(3/8")	12.7 (1/2")	
Pipe lenght with standard charge	m	-	7	7	
Maximum pipe length	m	1	0	1	0
Maximum height difference (outdoor unit above)	m	5		Ę	5
Maximum height difference (indoor unit above)	m		5	Ę	5
Net dimensions I.U. (H./W./D.)	mm	290x80	00x186	290x80	00x186
Net dimensions O.U. (H./W./D.)	mm	500x66	65x295	552x83	35x310
Net weight I.U. / O.U.	Kg	10	/26	10/	/37















# 18/24000 BTU/h FEELYIN ON-OFF

Optimised on/off standard technology

Class A

Quiet, 37dB(A)

Digital remote control

Active carbon filter

Photocatalytic BioFilter

Elegant design made in ABS

Turbo function

Auto-Restart after a black out

Sleep function (4 programmes)



860/1080 mm



Big power for the climate control of big rooms... All combined with a modern design, maximum ease of use and incredible quietness...

# 293/330 mm 203/220 mm

### ...big power for big rooms.

Technical data	Unit of measurement	Feelyin 18		Feelyin 24	
		COOLING	HEATING	COOLING	HEATING
	kW	5.20	6.00	7.10	7.80
Capacity	BTU/h	17,750	20,500	24,250	26,650
	kcal/h	4,470	5,160	6,100	6,700
Energy Label	ABCDEFG	Α	Α	Α	В
E.E.R.	(kW/kW)	3.22	3.64	3.23	3.53
Air flow rate (h.m.l.)	m³/h	850-70	00-650	1100-9	80-880
Dehumidification	I/h	2.	2	3	3
Fan speed (I.U. / 0.U.)	N°	3/	′1	3,	1
Sound pressure I.U. (hml.)	dB(A)	43-40-37		50-46-43	
Sound pressure O.U. (high speed)	dB(A)	56		58	
Electrical power supply	V/Ph/Hz	230/1/50		230/1/50	
Power input	kW	1.615	1.65	2.2	2.21
Annual energy consumption in cooling mode (500h)-Dir. 2002/31/CE	kWh	807.5	-	1,100	-
Compressor type		Rot	ary	Rotary	
Type of refrigerant		R41	0A	R410A	
Liquid pipe diameter	mm (inch")	6.35	(1/4")	9.52 (3/8")	
Gas pipe diameter	mm (inch")	12.7	(1/2")	15.88 (5/8")	
Pipe lenght with standard charge	m	7	7	7	7
Maximum pipe length	m	1	0	1	5
Maximum height difference (outdoor unit above)	m	Ę	5	3	3
Maximum height difference (indoor unit above)	m	Ę	j	3	3
Net dimensions I.U. (H./W./D.)	mm	293x86	60x203	330x10	80x220
Net dimensions O.U. (H./W./D.)	mm	680x84	15x310	680x84	5x310
Net weight I.U. / O.U.	Kg	12/	50	15,	60











#### 9000+9000/9000+12000/12000+12000 BTU/h

### FEELYIN DUAL

Optimised on/off standard technology

Quiet, only 34 dB(A)

Digital remote control

Active carbon filter

Photocatalytic BioFilter

Elegant design made in ABS

Turbo function

Auto-Restart after a black out Sleep function (4 programmes)



800 mm





Considerable power combined with a wide range of functions distinguish this incredibly simple Dual Split unit...



#### ...install it and forget about it!

Technical data	Unit of measurement	Feelyin 9+9		Feelyin 9+12		Feelyin 12+12				
		COOLING	HEATING	COOLING	HEATING	COOLING	HEATING			
	kW	2.7+2.7	2.91+2.91	2.7+3.52	2.91+3.7	3.45+3.45	3.6+3.6			
Capacity	BTU/h	9,220+9,220	9,930+9,930	9,220+12,000	9,930+12,630	11,770+11,770	12,290+12,290			
	kcal/h	2,322+2,322	2,500+2,500	2,322+3,030	2,500+3,182	2,970+2,970	3,096+3,096			
Energy Label	ABCDEFG	Α	В	В	D	С	D			
E.E.R. / C.O.P.	(kW/kW)	3.21	3.42	3.02	2.87	2.82	2.82			
Air flow rate I.U. (hml.)	m3/h	450-40	00-320	450-400-320	/500-450-380	500-45	50-380			
Dehumidification	I/h	0	.8	0.8	/ 1.2	1	2			
Fan speed (I.U. / O.U.)	N°	3 + Auto / 1		3 + Auto / 1		3 + Auto / 1				
Sound pressure I.U. (h-m-l)	dB(A)	38-35-32		38-35-32 / 40-37-34		40-37-34				
Sound pressure 0.U. (h.)	dB(A)	57		58		59				
Electrical power supply	V/Ph/Hz	230/	1/50	230/1/50		230/1/50				
Power input	kW	0.84+0.84	0.85+0.85	0.84+1.22	0.85+1.45	1.225+1.225	1.275+1.275			
Annual energy consumption in cooling mode (500h)-Dir. 2002/31/CE	kWh	840	-	1,030	-	1,225	-			
Compressor type		Rot	ary	Rotary		Rotary				
Type of refrigerant		R4	10A	R410A		R410A				
Liquid pipe diameter	mm (inch")	6.35 (1/4")	/ 6.35 (1/4")	6.35 (1/4") / 6.35 (1/4")		6.35 (1/4") / 6.35(1/4")				
Gas pipe diameter	mm (inch")	9.52 (3/8")	/ 9.52 (3/8")	9.52 (3/8") / 12.7 (1/2")		12.7 (1/2") / 12.7 (1/2")				
Pipe lenght with standard charge	m	10		10		15				
Maximum height difference (outdoor unit above)	m	į.	5		5	-	7			
Maximum height difference (indoor unit above)	m		5	,	5	-	7			
Net dimensions I.U. (H./W./D.)	mm	290x80	00x186	290x80	00x186	290x80	00x186			
Net dimensions O.U. (H./W./D.)	mm	680x8	13x310	680x8	13x310	680x8 <sup>-</sup>	3x310			
Net weight I.U. / O.U.	Kg	10 /	/ 56	10	/ 56	10 /	62			
	The technical data provided refers to European Standard EN14511 - Directive 2002/31/CE									









# 9/12000 BTU/h JUNO ON/OFF

Optimised on/off standard technology

Class AA

Digital remote control and LED display

Compact design

Only 32 dB(A) of sound pressure

4 fan speeds

Turbo function

Memory function

Sleep mode (auto or customised)

Autoclean indoor unit heat exchanger

Intelligent defrost and cold air prevention during heating

Soft Start: low power input on start up, does not impact on the use of other electrical devices.









Juno, a new line of air conditioners with an attractive and modern design, with a special air diffusion system and LED display that makes it discreetly modern... User friendly.

#### Wellbeing night and day!

Technical data	Unit of measurement	JUNO 09		JUN	0 12	
		COOLING	HEATING	COOLING	HEATING	
	kW	2.64	2.81	3.22	3.52	
Capacity	BTU/h	9000	9600	10980	12000	
	kcal/h	2276	2420	2780	3034	
Energy Label	ABCDEFG	Α	Α	Α	Α	
E.E.R. / C.O.P.	(kW/kW)	3.21	3.61	3.21	3.61	
Air flow rate I.U. (tuhml.)	m³/h	400-350-	-310-280	550-500-	-420-350	
Dehumidification	I/h	0.	8	1	.2	
Fan speed (I.U. / 0.U.)	N°	4/1		4/1		
Sound pressure I.U. (tuhml.)	dB(A)	40-37-35-32		41-38-35-32		
Sound pressure 0.U. (high speed)	dB(A)	50		52		
Electrical power supply	V/Ph/Hz	230/1/50		230/1/50		
Power input	kW	0.82	0.78	1.00	0.97	
Annual energy consumption in cooling mode (500h)-Dir. 2002/31/CE	kWh	410	-	500	-	
Compressor type		Rot	ary	Rot	Rotary	
Type of refrigerant		R41	IOA	R410A		
Liquid pipe diameter	mm (inch")	6.35	(1/4")	6.35 (1/4")		
Gas pipe diameter	mm (inch")	9.52	(3/8")	12.7 (1/2")		
Pipe lenght with standard charge	m	5	5		5	
Maximum pipe length	m	1	5	2	0	
Maximum height difference (outdoor unit above)	m	1	0	1	0	
Maximum height difference (indoor unit above)	m	1	0	1	0	
Net dimensions I.U. (H./W./D.)	mm	255x73	30x174	265x79	90x177	
Net dimensions O.U. (H./W./D.)	mm	540x77	76x320	540x7	76x320	
Net weight I.U. / O.U.	Kg	8/3	31	9/	31	













# 9/12000 BTU/h **JUNO** DCI

DC Inverter technology

Class AA

Digital remote control and LED display

Compact design

Only 32 dB(A) of sound pressure

Wide range of air flow settings

4 fan speeds

Turbo function

Memory function

Sleep mode (auto or customised)

Autoclean indoor unit heat exchanger

Intelligent defrost and cold air prevention during heating

Soft Start: low power input on start up, does not impact on the use of other electrical devices.



790/845 mm

265/ 275 mm 600 DOM: N





Juno is also available in a DC inverter version, to provide even better performance and instant and continued comfort with extremely low energy consumption; in addition, certain technological refinements aim to reduce power consumption at start-up and improve operation at low temperatures; all very quietly...

Technology means comfort!

#### Technical data

170/180 mm

recifficat data	measurement	JUNO 9 DCI		JUNO 12 DCI	
		COOLING	HEATING	COOLING	HEATING
	kW	2,50(0,5-3,2)	2,80(0,8-3,6)	3.50 (0.51-3.90)	3.90 (0.88-4.40)
Capacity nominal (minmax.)	BTU/h	8530 (1710-10910)	9550 (2730-12280)	11950 (1740-13300)	13300 (3000-15000)
	kcal/h	2160 (430-2760)	2410 (690-3100)	3017 (440-3360)	3360 (760-3800)
Energy Label	ABCDEFG	Α	Α	Α	Α
E.E.R. / C.O.P.	(kW/kW)	3,24	3,61	3.24	3.61
Air flow rate I.U. (hhhml.)	m³/h	550-500	-400-300	600-500	-400-300
Dehumidification	l/h	0	,8	1	.4
Fan speed (I.U. / 0.U.)	N°	4/1		4.	/1
Sound pressure I.U. (hhhml.)	dB(A)	40-37-35-32		42-39-36-33	
Sound pressure O.U. (high speed)	dB(A)	50		52	
Electrical power supply	V/Ph/Hz	230/1/50		230/1/50	
Power input	kW	0,77 (0,25-1,36)	0,775 (0,2-1,38)	1.08 (0.23-1.30)	1.08 (0.25-1.45)
Annual energy consumption in cooling mode (500h)-Dir. 2002/31/CE	kWh	385 (125-680)	-	540 (115-650)	-
Compressor type		Rotary D	C Inverter	Rotary	
Type of refrigerant		R4	10A	R410A	
Liquid pipe diameter	mm (inch")	6,35	(1/4")	6.35 (1/4")	
Gas pipe diameter	mm (inch")	9,52	(3/8")	9.52	(3/8")
Pipe lenght with standard charge	m	!	5		5
Maximum pipe length	m	1	5	2	0
Maximum height difference (outdoor unit above)	m	10		1	0
Maximum height difference (indoor unit above)	m	10		1	0
Net dimensions I.U. (H./W./D.)	mm	265x79	90x170	275x84	45x180
Net dimensions O.U. (H./W./D.)	mm	540x7	76x320	540x7	76x320
Net weight I.U. / O.U.	Kg	9/	27	11/29	













# 9000+9000/9000+12000 BTU/h

DC Inverter technology

Class AA

Only 1 watt of power consumption in stand-by

Digital remote control and LED display

Compact design

Only 32 dB(A) of sound pressure

Wide range of air flow settings

32 4 fan speeds

Turbo function

Memory function

Sleep mode (auto or customised)

Autoclean indoor unit heat exchanger

Intelligent defrost and cold air prevention during heating

Soft Start: low power input on start up, does not impact on the use of other electrical devices.



899 mm

596 mm

## JUNO DCI DUAL



A single outdoor unit is enough to control the climate in 2 rooms, small or large it doesn't matter... With the performance, efficiency and quietness that only DC Inverter technology can provide.

### Less bulk and less energy consumption!

Technical data i.u.	UOM	JUNO DCI 9 IU D		JUNO DCI 12 IU D	
		COOLING	HEATING	COOLING	HEATING
Capacity	kW	2.60	2.80	3.5	3.8
Air flow rate	m³/h	500		630	
Fan speed	N°	4		4	
Sound pressure (hhhml.)	dB(A)	37-34-31-28		38-34-32-30	
Liquid pipe diameter	mm (inch")	6.35 (1/4")		6.35 (1/4")	
Gas pipe diameter	mm (inch")	9.52 (3/8")		9.52 (3/8")	
Net dimensions (H./W./D.)	mm	265x790x170		275x845x180	
Net weight	Kg	9		10	

#### 4 indoor unit matchings





Technical data	Unit of measurement	JUNO DCI OU D		
		COOLING	HEATING	
Indoor units operating simultaneously	N°	2		
Capacity - nominal (min-max)	kW	5.0 (2.05-6.2)	5.6 (2.5-6.65)	
Capacity - Homiliai (Hilli-Hiax)	BTU/h	17000 (7000-21150)	19100 (8600-22700)	
Energy Label	ABCDEFG	Α	Α	
E.E.R. / C.O.P.	(kW/kW)	3.23	3.64	
O.U. air flow rate	m3/h	2600-2300-1600		
0.U. fan speed	N°	3		
Sound pressure 0.U. (hml.)	dB(A)	56-53-50		
Electrical power supply	V/Ph/Hz	230/1/50		
Power input - nominal (min-max)	kW	1.55 (0.5-2.55)		
Annual energy consumption in cooling mode - Dir. 2002/31/CE	kWh	775 (250-1275)		
Compressor type		Twin Rotary (DC inverter)		
Type of refrigerant		R410A		
Liquid pipe diameter	mm (")	6.35 (1/4")		
Gas pipe diameter	mm (")	9.52 (3/8")		
Maximum length of pipes per unit	m	10		
Maximum total length of pipes	m	20		
Pipe lenght with standard charge - total	m	10 (5+5)		
Maximum height difference (outdoor unit above)	m	5		
Maximum height difference (indoor unit above)	m	5		
Net weight 0.U.	Kg	43		
Net dimensions O.U. (H./W./D.)	mm	596x899x378		







# 9/12000 BTU/h REFLEXO DIY

Full DC Inverter 180° technology Class AA

Easy installation thanks to special quick connections on both the indoor and outdoor units.

Kit with pipes and electrical connections

Refrigerant pipe up to 5 metres preloaded

Extremely quiet, only 23 dB(A)

Non Stop under -15°C outside

Defrost without heating interruption





### REFLEXO DIY




Power and technology combined with an extremely elegant design and satin metal finish make Reflexo an essential part of modern environments in which even the smallest details are examined and designed, for those who want only the best for their home...

#### ...pure "made in Italy" style.



QUICK CONNECTIONS
FOR EASY
INSTALLATION















Technical data	Unit of measurement	Reflexo 9 DIY-DCI		Reflexo 12 DIY-DCI		
		COOLING	HEATING	COOLING	HEATING	
Capacity - nominal (min-max)	kW	2.85 (1.05-3.15)	3.24 (1.15-4.0)	3.25 (1.1-3.7)	3.40 (1.25-4.65)	
	BTU/h	9,730 (3,580-10,750)	11,060 (3,930-13,650)	11,100 (3,760-12,630)	11,600 (4,270-15,870)	
Energy Label	ABCDEFG	Α	Α	Α	Α	
E.E.R. / C.O.P. nominal (minmax.)	(kW/kW)	3.65 (4.57-2.86)	4.10 (5.48-3.20)	3.32 (4.4-2.78)	3.82 (5.21-3.0)	
Air flow rate I.U. (hml.)	m³/h	450-400-370		470-430-390		
Dehumidification	I/h	1.2	-	1.5	-	
Fan speed (I.U. / O.U.)	N°	4/auto		4/auto		
Sound pressure I.U. (hmIII)	dB(A)	39-36-29-23		39-36-29-23		
Sound pressure 0.U. (max.)	dB(A)	37		40		
Electrical power supply	V/Ph/Hz	230/1/50		230/1/50		
Power input nominal (min-max)	kW	0.78 (0.23-1.1)	0.79 (0.21-1.25)	0.98 (0.25-1.33)	0.89 (0.24-1.55)	
Annual energy consumption in cooling mode (500h)-Dir. 2002/31/CE	kWh	390	-	490	-	
Compressor type		Rotary		Rotary		
Type of refrigerant		R410A		R410A		
Liquid pipe diameter	mm (inch")	6.35 (1/4")		6.35 (1/4")		
Gas pipe diameter	mm (inch")	9.52 (3/8")		9.52 (3/8")		
Refrigerant and electrical connections Kit	m	3/5		3/5		
Net weight I.U. / O.U.	mm	8/35		8/35		
Net dimensions I.U. (H./W./D.)	mm	270x805x205		270x805x205		
Net dimensions 0.U. (H./W./D.)	Kg	540x700x265		540x700x265		



#### Regulations on energy efficiency labeling

Argo air conditioners are compliant with the most recent European Standards for the reduction of energy consumption and atmospheric pollution.

The labels that indicate the energy efficiency class were introduced with European Community directive 2002/31/CE, which makes reference to standard EN14511, which in turn provides precise reference tables for the energy efficiency class classification.

Energy efficiency labels are applied to products (air conditioners with a cooling power of up to 12 kW) on display at retail outlets. They are provided to inform customers of the efficiency of the product they intend to purchase. The label is divided into two parts, a generic coloured label and an adhesive black and white label that must be applied over the coloured one.

Our company provides both the labels mentioned above. The generic label is supplied directly at retail outlets, whilst the specific one is placed inside the packaging of each air conditioner sold.

In the event that the specific label has been lost, each retail outlet should be able to provide another immediately by downloading it from the Internet or requesting it from our marketing dept.

The energy efficiency label indicates the energy class; class A is the highest and is awarded based on tables that compare thermal efficiency and energy consumption.

The indicators of the above ratio are known as:


E.E.R. = energy efficiency ratio: this is the ratio between cooling power (in kw) and power consumption in cooling mode (in kw)

C.O.P. = coefficient of performance: this is the ratio between heating power (in kw) and power consumption in heating mode (in kw)

#### Example of an energy efficiency label:

1) generic - coloured

2) specific - black/white







Notes



Notes



#### improve your life

#### argo*clima* 5.p.A.

Head office Via Varese, 90 21013 Gallarate (VA) ITALY Tel: +39 0331 755111 Fax: +39 0331 776240 www.argoclima.com





#### OR CODE



#### www.argoclima.com

N.B. The manufacturer assumes no responsibility for any errors or inaccuracies in the content of this catalogue, and reserves the right to make any necessary changes to its products, at any time and without notice, for technical or commercial reasons.